

2.35 (59,7)

"B"

"B"

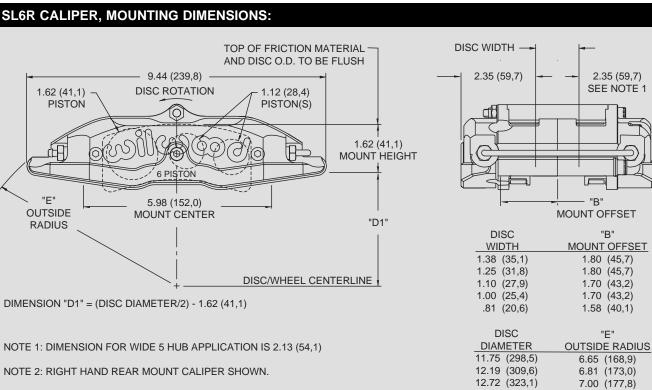
"F"

7.07 (179,6)

7.13 (181,1)

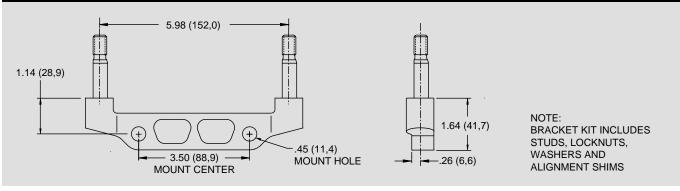
12.88 (327,2)

13.00 (330,2)

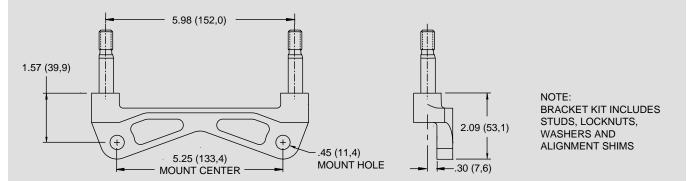


INLET FITTING: 1/8-27 NPT RADIAL MOUNT BRACKETS ARE AVAILABLE

## RADIAL CALIPER TO LUG MOUNT ADAPTER BRACKET, PART NUMBER 250-6309:



RADIAL CALIPER TO LUG MOUNT ADAPTER BRACKET, PART NUMBER 250-6308:



CALIPERS